PHILOSOPHICAL TRANSACTIONS B

rstb.royalsocietypublishing.org

Review



Cite this article: Muthukrishna M, Henrich J. 2016 Innovation in the collective brain. *Phil. Trans. R. Soc. B* **371**: 20150192. http://dx.doi.org/10.1098/rstb.2015.0192

Accepted: 6 January 2016

One contribution of 15 to a theme issue 'Innovation in animals and humans: understanding the origins and development of novel and creative behaviour'.

Subject Areas:

behaviour, cognition, evolution

Keywords:

innovation, technology, cultural evolution, social learning, language, intelligence

Author for correspondence:

Michael Muthukrishna

e-mail: michael@muthukrishna.com

Electronic supplementary material is available at http://dx.doi.org/10.1098/rstb.2015.0192 or via http://rstb.royalsocietypublishing.org.

THE ROYAL SOCIETY PUBLISHING

Innovation in the collective brain

Michael Muthukrishna^{1,2} and Joseph Henrich¹

¹Department of Human Evolutionary Biology, Harvard University, Cambridge, MA 02138, USA ²Department of Social Psychology, London School of Economics, London WC2A 3LJ, UK

Innovation is often assumed to be the work of a talented few, whose products are passed on to the masses. Here, we argue that innovations are instead an emergent property of our species' cultural learning abilities, applied within our societies and social networks. Our societies and social networks act as collective brains. We outline how many human brains, which evolved primarily for the acquisition of culture, together beget a collective brain. Within these collective brains, the three main sources of innovation are serendipity, recombination and incremental improvement. We argue that rates of innovation are heavily influenced by (i) sociality, (ii) transmission fidelity, and (iii) cultural variance. We discuss some of the forces that affect these factors. These factors can also shape each other. For example, we provide preliminary evidence that transmission efficiency is affected by sociality—languages with more speakers are more efficient. We argue that collective brains can make each of their constituent cultural brains more innovative. This perspective sheds light on traits, such as IQ, that have been implicated in innovation. A collective brain perspective can help us understand otherwise puzzling findings in the IQ literature, including group differences, heritability differences and the dramatic increase in IQ test scores over time.

1. Introduction

Sixty thousand years ago, a group of tropical primates left Africa and began exploring the world. By around 12 000 years ago, most of the planet's major ecosystems had been colonized—from lush rainforests to frozen tundra to arid deserts. The colonization of these diverse environments was achieved largely through culturally evolved technological and social innovation, rather than through local genetic adaptation (although there was some of this too; [1]). Where did this technology and culture come from? How did our ancestors invent tools, discover knowledge and develop a body of beliefs, values and practices that allowed them to survive in environments so alien to their ancestral African homeland? How can answering these questions inform our understanding of innovation through history and in the modern world?

A folk-historical answer to these questions is that smart people from days gone by invented these tools, discovered this knowledge, and prescribed and proscribed obligations and taboos. These practices and know-how were then passed down from generation to generation [2,3]. Fire-making know-how, for example, is said to have been given to the Australian Aboriginals by Crow [4], to the Indians by Mātariśvan [5] and to the Greeks by Prometheus [6]. Mimi taught Australian Aboriginals to hunt and cook kangaroo [7], and more recently, Shaka Zulu invented the iklwa short spear [8]. These savvy ancestors, who sometimes ascend to divine status, are often invoked to sanction proper form, protocols or practices [9], reinforcing their 'inventor' status. Non-WEIRD (Western, educated, industrialized, rich and democratic) people [10] and members of small-scale societies are not alone in these beliefs. WEIRD children are taught that Edison (or Swan) invented the lightbulb, Gutenberg the printing press, Newton 'the calculus' and Ford the automobile. The underlying intuition is that innovation is an individual endeavour, driven by heroic geniuses and then passed on to the masses. Or as Pinker [11, p. 209] describes it, innovations (or 'complex memes' [11]) arise when 'some person knuckles

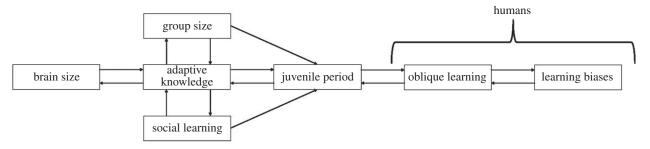


Figure 1. Causal relationships suggested by the cultural brain hypothesis and captured in our simulation. Oblique learning and learning biases refer to the ability to select non-genetic parents with more adaptive knowledge from whom to socially learn.

down, racks his brain, musters his ingenuity, and composes or writes or paints or invents something'.

We instead argue that innovations, large or small, do not require heroic geniuses any more than your thoughts hinge on a particular neuron. Rather, just as thoughts are an emergent property of neurons firing in our neural networks, innovations arise as an emergent consequence of our species' psychology applied within our societies and social networks. Our societies and social networks act as collective brains. Individuals connected in collective brains, selectively transmitting and learning information, often well outside their conscious awareness, can produce complex designs without the need for a designer—just as natural selection does in genetic evolution. The processes of cumulative cultural evolution result in technologies and techniques that no single individual could recreate in their lifetime, and do not require its beneficiaries to understand how and why they work ([12]; electronic supplementary material, for further discussion). Such cultural adaptations appear functionally well designed to meet local problems, yet they lack a designer.

Here, we outline in more detail the origins and machinations of collective brains. We begin by discussing the 'neurons' of the collective brain, individuals with brains evolved for, and entirely dependent on, the acquisition of culture-cultural brains. Our cultural brains evolved in tandem with our collective brains, and are rather limited in isolation. Indeed, there are numerous examples of the failure of big-brained explorers to survive in new environments without access to cumulative bodies of cultural know-how [12]. We summarize the evolution of cultural brains and the resulting psychology, and then explain how such individual brains beget collective brains. We sketch how cultural brains are linked into collective brains that generate inventions and diffuse innovations, and then discuss factors that have influenced innovation rates throughout history and across societies. Heuristically, these can be partitioned into (i) sociality, (ii) transmission fidelity, and (iii) transmission variance. Each of these factors influences the speed of adaptive cultural evolution and the rate of innovation, but they also affect each other. For example, cultural evolution may shape the transmission efficiency of languages. Illustrating this possibility, we show how the size of the community of speakers relates to the communicative efficiency of a language. These results suggest that language may be subject to the same cultural evolutionary processes as other technologies. Finally, we examine some of the ways in which collective brains can feedback to make each of their constituent cultural brains 'smarter'-or at least cognitively better equipped to deal with local challenges. In doing so, we address an understudied aspect of cultural evolution, how culture affects culture; that is, how ideas interact to change the innovation landscape, constraining and opening new thought spaces.

2. The cultural brain and the collective brain

Why are humans so different from all other animals? Many have suggested that the answer lies in our massive brains, which tripled in size in the last few million years [13,14] and are 3.5 times as large as modern chimpanzees. This increase is puzzling. More puzzling still, it may be part of a longer-term trend towards larger, more complex brains in many taxa [14-16]. The source of the puzzle is that while both cross-species [17-20] and direct experimental evidence [21] suggest that larger brains are associated with greater cognitive ability, brain tissue is energetically and developmentally expensive [22]. A species needs to be able to pay for a larger brain. One way to lower the cost is by trading off other costly tissue, metabolic rate and/or changing reproductive investment strategy [23,24]. Another is to increase energy input by ensuring a reliable source of more calories [24]. To pay for our larger brains, we gained access to higher-calorie foods-which we acquired through a combination of better tools and techniques for hunting; better know-how to access high-calorie food sources such as tubers, roots and honey; and better food processing techniques (for a recent review and evidence, see [12]). In particular, processing food by cooking allowed our genus to unlock more calories from the same food sources, yet, as many college students can attest, cooking is not a reliably developing, genetically hardwired skill. Our reliance on tools, techniques and know-how that are not hardwired is a clue to solving the puzzle of the large human brain.

(a) The evolution of cultural brains

Humans possess cultural brains—brains that evolved primarily for the acquisition of adaptive knowledge. A large body of theoretical and empirical evidence under the umbrella of dual inheritance theory or gene-culture coevolution now supports this perspective (for a recent review, see [12,25,26]). This cultural brain hypothesis proposes that the primary selection pressure for large brains across many taxa was adaptive knowledge—locally adaptive information plausibly related to solving problems such as finding and processing food, avoiding predators, making tools and locating water. The availability of this knowledge and the payoffs associated with it are what constrain the size of brains.

To explore the cultural brain hypothesis, we recently constructed an evolutionary simulation model that captures the causal relationships outlined in figure 1 (under review). Here, we present a verbal exposition of this model. Brain size/complexity/organization (different measures of brain size are typically highly correlated [27]) coevolves with adaptive knowledge; larger, more complex brains can store and manage more information and in turn, this information can support the costs of a larger brain. This adaptive knowledge could be acquired asocially, such as finding a food source and remembering its location, or socially, such as copying a conspecific in a method of food extraction. More and better adaptive knowledge supports a larger carrying capacity by allowing more individuals to survive. If those groups have enough adaptive knowledge, then social learning might be favoured. Social learners can acquire more adaptive knowledge at a lower cost, and without having to generate the information, do so with a smaller brain. Larger groups of social learners with more adaptive knowledge create a selection pressure for an extended juvenile period to acquire this knowledge. Under some circumstances, this can lead to oblique learning and selective biases to distinguish who to learn from—the human pathway to truly cultural brains.

Our simulation points to the existence of at least two regimes: species that rely more on asocial learning and species that rely more on social learning. In both regimes, the theory predicts a relationship between brain size and adaptive knowledge. For primarily asocial learners, the theory predicts a weaker (or non-existent) relationship between brain size/cognitive capacity and group size, because group size is only increased by increased carrying capacity through the benefits of adaptive knowledge. In contrast, for taxa with some amount of social learning, the theory predicts a strong relationship between brain size and group size (and other measures of sociality), because group size also provides access to more adaptive knowledge. In these taxa more reliant on social learning, the theory also predicts positive intercorrelations between the other variables in figure 1.

The pattern revealed in our simulation is consistent with several lines of empirical evidence and also makes further predictions that have yet to be tested. The theory is consistent with positive correlations between:

- Brain size and general cognitive ability [19,20,28]. Greater cognitive ability implies an increased ability to store, manage, integrate and use more knowledge.
- Brain size and group size or other measures of sociality—the basis for the social brain hypothesis [29]. Such relationships are a by-product of brains evolving to acquire adaptive knowledge, and are predicted to be strongest among taxa with more social learning, because larger groups possess more adaptive knowledge for social learners to exploit.
- Brain size and social learning [18,30]. More social learning evolves in the presence of more adaptive knowledge, allowing for larger brains.
- Brain size and the length of the juvenile period [31]. The juvenile period extends when social learners require more time to acquire a larger body of adaptive knowledge.
- Group size and the length of the juvenile period [32]. A byproduct of larger groups possessing more adaptive knowledge, which resulted in an extended juvenile period.
- Group size and number of cultural traits [33,34]. Larger groups of social learners possess more adaptive knowledge. This

relationship is expected to be strongest in the realm of cumulative cultural evolution [35-39]—humans.

These variables are inter-related, because they are a byproduct of brains evolving to acquire, store and manage adaptive knowledge. The specific evolutionary pathway taken by different species is influenced by ecological and phylogenetic constraints related to the richness of the ecology (which affects payoffs for adaptive knowledge), mating structure and reproductive skew, the effectiveness of individual learning and transmission fidelity. In our simulation, a narrow set of conditions lead to cumulative culture, a third regime of heavy reliance on social learning unique to humans. These conditions can be considered a cumulative cultural brain hypothesis.

The cumulative cultural brain hypothesis posits that the same processes that led to widespread social learning can, under some conditions, lead to an autocatalytic take-off in brain size/complexity-the human pathway. Some of the conditions and prerequisites for this take-off are as follows:

- High transmission fidelity. As with other models [40,41], our simulation suggests that high transmission fidelity is crucial for cumulative cultural evolution. Transmission fidelity is affected by many factors, including task difficulty (easier tasks are more easily transmitted); cognitive abilities, such as an ability to simulate other minds (theory of mind; [42]); proclivities, such as overimitation [43,44]; social factors such as tolerance and prosociality [45,46]; and culturally evolved innovations, such as teaching [47,48].
- Smart ancestors. Entering this regime of genetic evolution driven by cumulative cultural evolution is more likely when the process begins with ancestors who are good at individual learning. These asocial learners developed a body of knowledge worth exploiting through social learning. Because not all individuals possess equally adaptive knowledge in a single generation, this can lead to oblique learning to learn from non-parents and learning biases to select the individual with the most adaptive knowledge. Of course having access to more potential models leads to a higher probability of acquiring higher-quality knowledge. For further discussion, see electronic supplementary material.
- Sociality. Our model corroborates previous models in revealing a causal relationship between sociality and cultural complexity. This relationship is now supported by several independent experiments and convergent field evidence (reviewed in [12,35]). Larger and more interconnected populations generate more, and more rapid, cumulative cultural evolution.
- Mating structure, low reproductive skew. Our model suggests that low reproductive skew, consistent with 'monogamish' mating structures, is more likely to lead to social learning and therefore to cumulative cultural evolution. Several researchers have posited the existence of ancient cooperative breeding human societies (reviewed in [49]) and pair-bonding [12,50], with evidence of both in among modern hunter-gatherers [51].

This approach proposes that human brains have evolved with an ability and proclivity for selective, high fidelity social learning. In a world of imperfect cues for the adaptive value of culture, there are a variety of strategies and biases that have evolved to hone in on the most adaptive knowledge. These strategies and biases include direct and indirect cues of the popularity of cultural traits (e.g. conformist transmission bias; [52]), direct and indirect cues that a potential model has adaptive know-how worth learning (e.g. success and prestige biases; [35,53]), filtering mechanisms to assess the accuracy of information and sincerity of models (e.g. credibility enhancing displays; [54]), personal relevance of culture [55] and biases toward certain content (e.g. dangerous animals [56], the edibility of plants [57], fire [58] and gossip [59]). For further discussion and reviews, see Chudek et al. [25]. These learning strategies selectively network many cultural brains into larger collective brains.

(b) Networking cultural brains into collective brains

Underlying the many social structures of the collective brain is a psychology that supports both social norms and ethnic identification. Norms are the shared behavioural standards of a group and humans have evolved a suite of normpsychology to infer and remember what these norms are; when, where and to whom they apply (e.g. a norm governing women's use of menstrual huts); as well as how they are enforced and the consequences and reparations for violations [46]. To understand to whom norms apply, we need to be able to identify group membership. Our species has an evolved ethnic-psychology to recognize and identify ingroups and outgroups-often overlapping (e.g. Spanish and Catholic) or embedded (e.g. American and New Yorker)to which individuals belong and to whom particular sets of norms may apply. Our ethnic-psychology may have evolved from an earlier kin identification psychology, but in humans, ethnicities are often delineated by arbitrary markers allowing individuals to preferentially interact with those who share their norms [60]. In the presence of intergroup competition, our ethnic-psychology can lead to ingroup favouritism [61]. Our ethnic-psychology and norm-psychology together tell us what groups we belong to and the expected behaviour within those groups.

Once norm-psychology and ethnic-psychology evolved, the processes of cultural evolution could select for adaptive norms that support institutions and other social structures that solve adaptive problems. Marriage is a good example (for more discussion on marriage and other institutions, see [12, ch. 9]). Marriage norms, in addition to alleviating problems of paternal uncertainty (by reducing infidelity), can bind larger groups of people in affinal (in-law) relationships with corresponding norms governing expectations and responsibilities ([12, ch. 9]; [62]). Thus, from norms concerning marriage and family, cultural evolution can create norms concerning extended kin and kinship, leading to communities and other social structures of the collective brain.

The most basic structure of the collective brain is the family. Young cultural learners first gain access to their parents, and possibly a range of alloparents (aunts, grandfathers, etc.). Families are embedded in larger groups, which may take many forms, from egalitarian huntergatherers to villages, clans and 'big man' societies, from chiefdoms to states with different degrees of democracy, free-markets and welfare systems, to large unions like the United States and European Union (for a discussion of the evolution of human societies, see [63,64]). Social norms

governing kinship can affect the degree to which these smaller groups integrate into larger groups. For example, more outgroup marriage (exogamy) can bind former clans into networks of related clans, traditionally called a tribe or ethnolinguistic group. Other cultural groupings include friendships and cliques, religious groups, formal institutions, castes, guilds and occupational specialization. These groupings have corresponding norms and specialized knowledge, and individuals may belong to multiple groups. Over time, the norms and regulations within these groups and institutions can be formally documented through legal codes and constitutions, creating more persistent, 'hardened' norms. Thus, like the neural networks of the biological brain, the social networks of the collective brain have underlying structures.

Collective brains differ in many ways: size, interconnectivity, network properties, social groupings and so on. As cross-cultural research reveals, collective brains also differ in the psychology of their constituent cultural brains. For example, some societies have a higher level of xenophobia [65] with potential implications for the inflow of ideas from outgroups. Societies also differ in 'tightness' and 'looseness' [66]—their openness to divergent ideas—with consequent effects for cultural variance [67]. In §3, we discuss how innovations arise and diffuse, as well as the factors that affect the rate of innovation. We then discuss how these same factors change the cultural brain.

3. Innovation in the collective brain

There are many potential sources of new ideas and practices in the collective brain and selective, high fidelity social learning ensures that these innovations are transmitted both horizontally throughout the population and vertically/ obliquely from generation to generation. In human populations, culture has accumulated over generations to the point where no human alive could recreate their world in a single lifetime. However, not only is human culture beyond individual invention, but it also does not require its beneficiaries to understand why something works. In some cases, such as washing hands after using a toilet or performing a ritual, it is perhaps better that individuals do not understand the underlying mechanism [12, ch. 7]! These innovations diffuse through transmission and selection mechanisms, but the question still remains—where do these innovations

As we discussed, a common perception of the source of innovation is Carlyle's [68] 'great man'—the thinker, the genius, the great inventor-whose cognitive abilities so far exceed the rest of the population, they take us to new places through singular, Herculean mental effort. They may stand on the shoulders of the greats of the past, but they see further because of their own individual insight; their own individual genius. In §3a, we argue that culture runs deep and that these individuals can be seen as products of collective brains; a nexus of previously isolated ideas. First, we discuss a collective brain perspective on the main sources of innovation: serendipity, recombination and incremental improvement.

Revolutionary innovations often rely on luck rather than on systematic and fully intentional investigation—i.e. serendipity provides an individual with a glimpse under nature's hood. Innovations do not need intentional invention or anyone 'racking their brains'; innovations can arise through mistakes in asocial learning or through imperfect cultural transmission (mistakes when copying) [39,69]. Although we know of no systematic effort to compare the role of serendipity in innovation, the number of major inventions and discoveries owing to accidents is impressive. These include Teflon, Velcro, X-rays, penicillin, safety glass, microwave ovens, Post-It notes, vulcanized rubber, polyethylene and artificial sweeteners (for more examples, see [70]). The classic serendipitous discovery was Alexander Fleming, who discovered penicillin after noting that his colonies of staphylococci had been killed by a mould that had drifted in through an open window. Unlike his discovery, Fleming's mode of discovery was neither remarkable, nor unusual. The basis for microwave ovens was discovered when Percy Spencer noted that radar microwaves had melted a chocolate bar in his pocket. The hard, vulcanized, rubber in tyres was discovered when Charles Goodyear accidentally brought rubber into contact with a hot stove and noted that instead of melting, it produced a more robust rubber. The list goes on, and without a systematic analysis, we are forced to speculate about the degree to which serendipity has driven innovation over time. In each of these cases, however, it is worth noting that the inventor also had a mind prepared to recognize the discovery embedded in chance observation. Goodyear capitalized on luck, but his prior exposure at the Roxbury India Rubber Company had made him aware of their rubber problems [71]. With the right cultural exposure, one person's mistake is another's serendipitous discovery.

Cultural recombination, where different elements of culture are recombined in new ways, gives the appearance of inborn genius, but is the opposite-new ideas are born at the social nexus where previously isolated ideas meet. Theoretical models have shown the way in which recombination can generate innovations [41,72]. In the historical record, controversy surrounds the attribution of many of the greatest scientific discoveries, because they were discovered by multiple people at roughly the same time. Prominent examples include the theory of evolution by natural selection by both Darwin and Wallace, oxygen by Scheele, Priestley and Lavoisier, and calculus by both Newton and Leibniz. Although theory predicts that recombination is crucial to innovation and we see recombination driving innovation in laboratory experiments [35], in the absence of systematic analyses of a random set of innovations, we are forced again to rely on case studies. The instances we mentioned represent a few instances of hundreds [73]. When we look across all of time, it may seem remarkable that these discoveries and inventions emerged so close in time, but this is consistent with innovation as recombination. Potential innovators, exposed to the same cultural elements, arrive upon the same discoveries, in their own minds, independently; but from the perspective of the collective brain, these ideas are spreading and will eventually meet, unless they are forgotten first. Both co-discoverers of the principle of natural selection had read Thomas Malthus' essays and Robert Chambers' Vestiges of the natural history of creation, and both had travelled extensively among diverse islands across archipelagos [74]. In most cases, we lack the appropriate data to track the shared cultural elements that led to each discovery.

There are many examples where 'new' inventions are more clearly the product of incremental improvements, recombinations of existing elements and selection; the 'inventor' is really just the popularizer (which also speaks to our need to identify the responsible Great Man; [68]).1 These 'inventors' stand on a mountain of similar inventions. For example, although Edison and Swan are often credited with inventing the lightbulb, there were at least 22 inventors of incandescent lightbulbs prior to Ediswan's modifications and commercial success [75]. Similarly, though Gutenberg made some improvements to the printing press, his real contribution was in popularizing techniques and technologies available at the time [76]. Other world-changing inventions, including the steam engine [77], automobile [78], telephone [79] and aeroplane [80], were gradual improvements and recombination of previous advancements, complete with accidental discoveries and controversy over who came first. Again, we have relied on examples, and more quantitative efforts are needed.

Several other lines of evidence point to a crucial role of recombination, incremental improvement and selection in innovation. One method that has proved useful has been the application of phylogenetic analyses to the constituent elements of a technology. These analyses, which have been applied to both portable radios [81] and bicycles [82], clearly reveal how the constituent components in a diversity of designs have recombined into the products we see today. Indirect support for the notion of innovation as the meeting of previously isolated ideas, practices and understandings, comes from psychological data. For example, Maddux et al. [83] show that individuals with multicultural experiences are better able to connect seemingly disconnected concepts or words (e.g. 'manners', 'round' and 'tennis' are connected by the word 'table') and overcome functional fixedness (seeing an object's potential uses as limited to its traditional or designed uses) [83]. Finally, experimental evidence from a cultural transmission experiment shows that when given access to multiple models, individuals selectively learn from the most successful, but also recombine knowledge from the next most successful models, leading to better outcomes than those who did not have access to many models [35].

At an individual level, a collective brain perspective suggests that individual innovation benefits from exposure to a wide array of ideas, beliefs, values, mental models and so on. This is part of what creates a 'prepared mind'. Einstein, for example, was exposed to many ideas working at a patent office. Much of his work related to evaluating patents on electrical devices, including those related to the synchronization of time, which made later appearances in his thought experiments. Einstein cultivated a wide network, regularly travelling and forming friendships with the leading scientists of his day [84]. At the level of the collective brain, there are many factors that affect the overall rate of innovation and diffusion. The rate of innovation has not been identical across societies [85] and appears to have been increasing in recent times [86,87], as one would expect if innovation is being driven by recombination. Understanding the collective brain allows us to identify the factors that affect the rate of innovation.

(a) Increasing innovation rates

Thus far, we have outlined many of the processes that generate and transmit innovations within our collective brain.

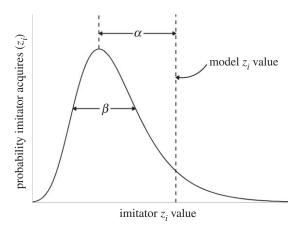


Figure 2. Gumbel probability distribution of imperfect transmission, based on Henrich [69]. Analyses by Kobayashi & Aoki [88] confirm that this logic is not specific to Henrich's chosen distribution. For a given skill value z_{ii} the probability of acquiring a lower level skill (the portion of the distribution to the left of the dashed line) is less than the probability of acquiring an equal or greater skill level (the portion of the distribution to the right of the dashed line): learning is prone to error. As sociality and access to cultural models increases (e.g. through increased population size or density), there is a greater probability of at least one learner possessing skill level z_i or greater and becoming the most skilled cultural model from whom the next generation learns. These assumptions and logic predict a relationship between sociality and equilibrium cultural complexity.

These can be distilled into an ontology that captures the factors that affect the rate of innovation. A useful starting point is an early model by Henrich [69] that attempted to explain the relationship between sociality and cultural complexity why larger, more interconnected populations have more complex culture and by corollary, why increases in sociality are associated with increased innovation. The logic is captured in figure 2. The approach assumes that when a cultural model is chosen, based on cues linked to success or skill, most learners will not attain the level of skill (z_i) possessed by the model on-average; transmission is error prone, and the bulk of the distribution is below the skill level of the chosen model. The graph, as shown in figure 2, implies a relationship between the number of models individuals have access to and the mean complexity of culture that the population can maintain. Without delving into the maths, consider what would happen if we increased or decreased the number of accessible models. Assuming individuals always select the most skilled model, with access to more models, there is a higher probability of at least one model having a skill level in the right tail and a learner being able to select a model with at least skill z_i . Over several generations, there is an equilibrium skill value that can be maintained for access to a particular number of models (i.e. the number of individuals needed to consistently be able to access a model with skill value z_i). Thus, the first factor that affects the rate of innovation is sociality.

The next factor we shall consider is the difference between the model skill and mean of learner skills, shown as α in figure 2. The α parameter represents transmission fidelity. Higher transmission fidelity (lower α) increases mean cultural complexity. Finally, the β parameter represents the variance of the distribution—the variety of cultural inferences and outcomes. We shall refer to this as transmission variance. Higher transmission variance (higher β) can also increase mean cultural complexity (as well as the number of errors).

There are many factors that increase and decrease sociality, transmission fidelity and transmission variance, and in turn increase and decrease the level of innovation. Let us now

There are several lines of evidence linking sociality to cultural complexity and innovation. For example, Kline & Boyd [33] show that both population size and island interconnectedness correlates with number of tools and tool complexity among oceanic islands. Carlino et al. [89] show that urban density (a proxy for interconnectivity) predicts the rate of innovation. Similarly, Bettencourt et al. [90] measure the relationship between the population of cities and number of new patents, number of inventors and various measures of research and development. All scale exponentially, with a power law exponent greater than 1, suggesting accelerated gains as population size increases-exactly what one would expect if recombination is primarily responsible for innovation. These results are consistent with other archaeological, ethnographic and ethnohistorical evidence (see [35]).

In the laboratory, three independent sets of experiments [35-37] tested the relationship between sociality and cultural complexity.2 Together, these experiments reveal that for sufficiently complex tasks, skill and know-how accumulate over generations when participants have access to more models and that while success-biased transmission is sufficient to drive the effect, where possible, participants also recombined information from multiple models. Muthukrishna et al. [35] also tested the effect of loss of sociality by starting with a generation of experts. Confirming theoretical predictions, with access to fewer models, skill level reduced faster and reached a lower equilibrium.

With increases in population size and increases in interconnectivity, thanks to literacy, radio, television and most recently, the Internet, we should now be experiencing an unprecedented rate of innovation and adoption. Indeed, this is what we see. Analyses of the diffusion of technologies in 166 countries over the last 200 years suggest that adoption rates have been increasing [86]. Analyses of innovation within surgical techniques, as measured by patents and publications over the last 30 years, show an exponential increase in innovations [87]. More research is required to understand what these staggering increases in sociality imply for the rate of innovation. To better understand the source of these relationships, future research should integrate (or recombine), the burgeoning body of research on social networks with cultural evolution. It is within these networks that individuals select cultural models and through these links that innovations are transmitted.

Transmission fidelity refers to the fidelity with which individuals can copy different ideas, beliefs, values, techniques, mental models and practices. The factors that affect transmission fidelity relate to all aspects of the transmission process, including the model, the learner and the content being learned. Examples of factors that increase transmission fidelity include:

- More social tolerance and prosociality—models that make themselves more accessible or are better teachers [47,48,91].
- Access to more models demonstrating variations in practices and skills [35].
- An extended juvenile period and/or longer lifespan, giving learners with more plastic brains more time to learn.

- Better learning abilities, such as a better ability to represent and predict the mental states of others (better theory of mind).
- Previously learned techniques and skills that make learning itself easier (e.g. mnemonics, study skills) or make new skills easier to acquire (e.g. discrete mathematics may make programming or game theory easier).
- Finally, the content itself can simplify over time, with easier to remember steps or manufacturing techniques, thereby increasing transmission fidelity [92,93]. The evolution of better modes of transmission, such as spoken language; more recently, written language; and more recently still, broadcast technologies such as the printing press, television and the Internet, have also been a boon to transmission fidelity.

In Henrich's [69] model, transmission variance refers to the variance in inferences when copying skills, but the logic applies to cultural variance more generally. Just as with genetic mutations, more variance usually results in more deleterious mistakes (there are more ways to break something than to make it work), but as long as there are selection biases in who to learn from, the few serendipitous mistakes pay off for the population. There are many factors that affect transmission variation. These include (i) cross-cultural psychological differences in acceptance of deviance, tendency to deviate and overconfidence and (ii) institutional differences in policies that encourage and discourage deviation and risk-taking. Research in the psychological sciences has identified cultural differences in 'tightness' (strong social norms and low tolerance for deviant behaviour) and 'looseness' (weak social norms and high tolerance for deviant behaviour) [94]. One measure of tightness and looseness is standard deviation in values and beliefs. Across 68 countries, a larger standard deviation is correlated with more innovation [67]. In contrast, more tightness is associated with more incremental rather than with radical innovation [66]. A related cross-cultural difference is independence (or individualism) and interdependence (or collectivism), which may evolve for reasons that have little to do with innovation. Acemoglu et al. [95] focus on the quality or originality of innovations (e.g. number of citations per patent), rather than on number of innovations. They find that individualism, lower uncertainty avoidance and younger managers (all associated with higher variance), each lead to higher quality and more original innovations (also see [96]).

Economists typically assume material incentives drive innovators and thus innovations. However, from our point of view, recombination and incremental improvements are critical to innovation and patents can also stifle these processes by inhibiting the flow of information across individual minds, instead incentivizing secrecy. Consistent with this, historical analyses of patent laws by Moser [97] and recent analyses of human gene patents by Williams [98] both suggest that patent laws may often be too strong, reducing innovation, but this does not mean no patents would lead to more innovation. Based on data on pharmaceutical patents in 92 countries from 1978 to 1992, Qian [99] argues that there may be an optimal level of protection, after which innovation is stifled. Increasing innovation is about empowering the collective brain.

On the other end, reducing the costs of failure by creating a safety net can influence innovation via multiple channels,

including by allowing individuals to invest in broader social ties (expanding the collective brain) over kin ties and by increasing entrepreneurship directly. This relationship is supported by analyses of England's old poor law [100], more forgiving bankruptcy laws across 15 countries [101], unemployment insurance in France [102] and in the USA, the introduction of food stamps [103], health insurance for children [104] and access to health insurance unbundled from employment [105], all of which increased entrepreneurship. Of course, there is an optimal amount of social insurance vis-à-vis innovation, because increased funding of such programmes can increase tax burdens-some data suggest that higher corporate taxes can lead to lower entrepreneurship [106,107]. Overall, social safety nets energize innovation because they permit individuals to interconnect in broader, richer, networks.

Although we have discussed sociality, transmission fidelity and transmission variance separately, they are interrelated. For example, sociality may have little effect if a task is too simple and therefore, transmission fidelity is very high [36] or individual learning dominates solutions. Similarly, theoretical and experimental research with social network structures [108-111] suggests that too much interconnectivity can decrease variance. The trade-off is between interconnectivity increasing the probability of useful recombinations in the incredibly high dimensional space of cultural combinations and the reductions in variance caused by our selective biases applying to large portions of the population. These results and the collective brain perspective suggest an optimal amount of interconnectivity. However, because real societal networks are far less dense than laboratory networks and we are far from a completely connected network, human society will probably continue to benefit from increases in interconnectivity (i.e. we are still on the positive slope). Moreover, variance is introduced by other factors, such as mistakes in transmission and individual differences in social learning and conformist biases (e.g. higher IQ individuals may be less conformist [52]). Finally, the same principles that lead to larger populations possessing more complex technologies [33] can also shape and hone the mechanisms of cultural transmission, such as pedagogy and language.

Various formal models have shown how cultural evolution may grow, hone and optimize languages in a manner analogous to how cultural evolution shapes toolkits [12]. But unlike most tools, changes in languages can dramatically improve the efficiency of collective brains, just as myelination can make neural pathways more efficient over ontogeny. There are many ways that cultural evolution can optimize or make languages more useful. These include larger vocabularies [112,113], bigger phonemic inventories, more grammatical tools [12] and more learnable syntactic morphologies [114]. Paralleling the relationship between population and toolkit size [33,69], Bromham et al.'s [113] analysis of Polynesian languages reveals that as populations grow larger, they are more likely to gain new words and less likely to lose existing words. Indeed, the average American has a vocabulary approximately an order of magnitude larger than their counterpart in a small-scale society [112]. In the laboratory, just as manufacturing steps become more efficient in technological transmission experiments [92], artificial language transmission experiments reveal that over generations, these languages structurally change to become more learnable [115]. Paralleling this in the real world,

Lupyan & Dale [114] show that languages with more speakers have an inflectional morphology more easily learned by adults, perhaps owing to a greater number of adult secondlanguage speakers. However, increased learnability does not necessarily imply more efficient information transmission. Here, we push this line of thinking even farther to examine whether languages with larger speech communities have greater communicative efficiency.

One way in which languages can more efficiently transmit information is by optimizing word length by information content. That is, by shrinking words with less information and thereby increasing the correlation between word length and information content, the rate of information per unit time is more constant, resulting in 'smoother' communication. Piantadosi et al. [116] measure this using Google's datasets of the 25 000 most frequently used strings for each of 11 European languages, calculating the information content for every word. Intuitively, information can be thought of as predictability, in this case, the degree to which the word can be predicted based on the preceding context [117]. For example, in the sentence 'When it rains I bring my —', 'umbrella' has far less information than 'shotgun', because you could predict 'umbrella' on the basis of the preceding words. Formally, Piantadosi et al. [116] estimate the average information content of a word W = w in context C = c using

$$-\frac{1}{N}\sum_{i=1}^{N}\log P(W=w|C=c_i),$$

where c_i is the *i*th occurrence of w and N is the frequency of w in the corpus. The context is operationalized using the N-gram model, in this case the three preceding words before w. Word length is defined as number of letters, which is highly correlated with both phonetic length and the time it takes to say the word. Piantadosi et al. [116] show that word length is strongly negatively correlated with information contentwords with less information tend to be shorter-but that languages vary in the strength of this correlation. Here, we use those correlations to test if cultural evolution is shaping language as it does other cultural elements: do languages with larger speech communities reveal greater optimization, as measured by the correlation between word length and information content?

The correlation between the log of number of speakers³ (data from Ethnologue [118]) and the degree of optimization [116] is substantial: r = 0.83, p = 0.002, with a 95% CI (bootstrapped) ranging from r = 0.57 to 0.95. Of course, these languages are related and therefore not statistically independent. To control for linguistic relatedness, we use the Indo-European language tree (from [119]) to calculate independent contrasts for the log of number of speakers and degree of optimization using the pic function in the R package ape [120]. We then fit a linear model using these contrasts (leaving out the intercept term). The correlation between contrasts is r = 0.77, p = 0.005, with a 95% CI (bootstrapped) ranging from r = 0.50 to 0.91. These preliminary results are consistent with a collective brain hypothesis, though we emphasize that much more extensive investigation is necessary (and this is currently underway; figure 3).4

In addition to language, cultural evolution may also be tuning the structures of the collective brain and the factors

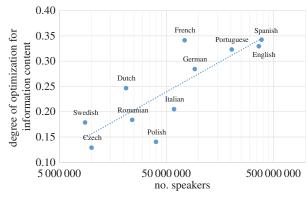


Figure 3. Relationship between the number of contemporary speakers of a language and the degree to which word lengths have been optimized for communication. The horizontal axis is a log scale. The vertical axis is the correlation between the information content of words and their written length made positive for easier interpretation. (Online version in colour.)

that affect sociality, transmission fidelity and transmission variance. This tuning may offset a problem Mesoudi [121] discusses, whereby as cultural complexity increases, it is more difficult for each generation to acquire the growing and more complex body of adaptive knowledge. Consistent with this tuning, large-scale societies, with more complex technologies, engage in more teaching than small-scale societies [48,122], thereby increasing transmission fidelity as cultural complexity increases. There is also some evidence for increases in division of labour (increased specialization), with more international trade and more domestic outsourcing of tasks (i.e. less vertical integration of all aspects of a business) [123,124]. Despite these increases in pedagogy and specialization, our 'extended juvenile period' has become further extended with delayed age of first child [125] and longer formal education [126]. Finally, Americans continue to expand their vocabularies across their adult lives, which has expanded the difference in the verbal IQs between adolescents and their parents relative to prior generations, where vocabularies expanded little after the mid-twenties.

In summary, sociality, transmission fidelity and transmission variance all vary across populations and are subject to cultural evolution along a variety of dimensions. Over time, higher intergroup competition may favour institutions, such as social safety nets, that generate innovations. These factors affect the many ways in which innovations arise, such as exposure to more ideas (via cultural models prior to mass communication technologies), mistakes in transmission and serendipity through fiddling around. If these processes are the primary mechanisms through which innovations arise, then it would help explain the prevalence of Newton-Liebniz and Darwin-Wallace-type controversies. Yet, in a population of millions, it was only Newton and Liebniz who discovered calculus, only Darwin and Wallace who developed the theory of evolution by natural selection; only a handful of people who actually invented each technology. Does the collective brain really relegate the specific innovator to a fungible node at a nexus in the social network? Do cognitive abilities, like IQ or executive function, really play no part?

4. The collective brain fuels the cultural brain

As we have discussed, innovations occur at the nexus where ideas meet. Thus, ceteris paribus, more innovations should

occur in larger, more interconnected collective brains [33,89,90] and among individuals with access to more and diverse information [83]. But what about differences between cultural brains? Surely, people differ in cognitive abilities and proclivities that affect their ability to innovate? Is the idea of innovation driven by big thinking geniuses truly untenable? In this section, we argue that collective brains make their constituent cultural brains more cognitively skilled in surviving in the local environment and better able to solve novel problems, using a larger repertoire of accumulated abilities. Intelligence is often assumed to underlie both individual and population differences in creativity and innovation ([127-131]; for further discussion, see electronic supplementary material). While, in principle, intelligence may increase transmission fidelity, intelligence (as measured by IQ) is only weakly correlated with innovativeness (as measured by creativity), r = 0.20, and is at best a necessary, but not sufficient condition for creativity [128]. Based on the arguments outlined in §3a, we should expect that the collective brain can make cultural brains smarter through a combination of exposure to more ideas (sociality), better learning (transmission fidelity) and willingness to deviate (transmission variance). Of these three factors, exposure to more ideas is a necessary condition, because higher fidelity by itself would be associated only with incremental improvements and increased transmission variance by itself would be associated with more ideas, most of which would be bad. Consistent with this, multicultural individuals show more creativity [83], as do individuals with higher openness to new experience (but not the other big five personality traits) [132]. Openness consistently predicted several measures of creativity, effect sizes ranging from $\beta = 0.25$ to 0.66, except math-science creativity, which may require more domain knowledge. Nevertheless, to illustrate our point about specialized psychological abilities, we will address the common assumption that IQ leads to innovative ideas by showing how the collective brain can increase the IQ of cultural brains.

In a recent review, Nisbett *et al.* [133] suggest that there are still many unknowns and much controversy surrounding IQ data, let alone its interpretation. Based on Nisbett *et al.* [133], but avoiding interpretations and explanations, here are a few stylized facts regarding IQ (by 'IQ' we mean whatever it is that IQ tests measure).

- IQ is a good predictor of school and work performance, at least in WEIRD societies.
- IQ differs in predictive power and is the least predictive of performance on tasks that demand low cognitive skill (jobs were classified based on 'information processing', see [134]).
- IQ may be separable into crystallized and fluid intelligence. Crystalized intelligence refers to knowledge that is drawn on to solve problems and fluid intelligence refers to an ability to solve novel problems and to learn.
- IQ appears to be heritable, but heritability scores may be weaker for low socioeconomic status (SES), at least in the USA.
- Educational interventions can improve IQ, including fluid intelligence, which is affected by interventions, such as memory training.
- IQ test scores have been dramatically increasing over time (Flynn effect) and this is largest for nations that have

- recently modernized. Large gains have been measured on the supposedly 'culture-free' Raven's test, a test that measures fluid intelligence.
- IQ differences have neural correlates.
- Populations and ethnicities differ on IQ performance.

An understanding of cultural and collective brains allows us to make sense of these otherwise puzzling findings. Before we address each point, here is the broader, currently controversial claim: for a species so dependent on accumulated knowledge, not only is the idea of a 'culture-free' IQ test meaningless, but also the idea of 'culture-free' IQ [135]. Our smarts are substantially culturally acquired in ways that alter both our brains and biology, and cannot meaningfully be measured or understood independent of culture.

We argue that IQ is predictive of performance at school and work in WEIRD societies, because IQ measures the abilities that are useful at school and work in these societies. Culture runs deep and not only are obvious measures of cultural competence (e.g. verbal ability) a measure of culturally acquired abilities, but also are less obvious measures, such as Raven's test. More thorough analyses are required to fully justify this perspective. Here we hope to inspire future work by laying out what this perspective implies for IQ alongside the evidence that does exist. The difference between crystalized and fluid intelligence is the difference between explicit knowledge and implicit styles of thinking, both of which vary across societies [136]. We will expand on this in §4a. For this reason, crystalized measures are more predictive of school performance than are fluid measures [137], and IQ is a weaker predictor of performance for jobs that do not require the skills measured by IQ tests. Moreover, we would predict that IQ tests would be less predictive of performance in locally valued domains in non-industrialized settings, such as many small-scale societies.

IQ measures appear to be heritable, but among lower SES, heritability is lower—though this finding is inconsistent. The collective brain would predict that IQ is most consistent from generation to generation when children have a similar probability of acquiring as much adaptive knowledge as their parents. This is highly variable, but most stable among those with high SES. In contrast, there is more variability (and therefore more potential predictors) among those with low SES. If exposure to knowledge affects IQ, then this is not surprising. Nor is it surprising that deliberate attempts to transmit information (formal education) improve IQ, as do deliberate attempts to improve thinking itself (such as memory techniques). These effects can be large.

Brinch & Galloway [138] measured the effect on IQ of a Norwegian education reform that increased compulsory schooling from 7 to 9 years. Their analyses of this natural experiment estimated an increase of 3.7 IQ points per additional year of education. Because this change only affected adolescent education, it is likely underestimating the overall effect of education on IQ. In another potential natural experiment, Davis [139] tested the IQ of the Tsimane, an indigenous forager-horticulturalist group in Bolivia. Some villages had formal schooling and others did not. Children and adolescents with access to schooling showed a strong linear effect of age on IQ score ($R^2 = 0.519$), compared with no effect of age in those with no access to schooling ($R^2 = 0.008$). These results suggest that IQ increases with age not because of maturation, but because of the influences

of a particular WEIRD cultural institution: formal schooling. This also suggests that through most of human history IQ did not increase with age. Moreover, it suggests a causal role of education in economic growth (see [140]). Although more evidence is needed to eliminate possible third variables, the evidence thus far is consistent with a collective brain hypothesis.

By our account, IQ is a measure of access to a population's stock of know-how, techniques, tools, tricks and so on, that improve abilities, skills and ways of thinking important to success in a WEIRD world. IQ tests are useful as a measure of cultural competence, which may require cultural learning (and there may be differences in this), but not as a universal test of 'intelligence' as a generalized abstract problem-solving ability. The Flynn effect (for recent meta-analyses, see [141,142]) describes the steady increase in mean IQ since IQ tests were developed, approximately three points per decade. If taken at face value, then the Flynn effect renders large proportions of previous generations barely functional, but by this account, the Flynn effect becomes a measure of increased mean cultural complexity. This perspective is supported by data showing that IQ differences are strongly correlated with economic development [143]. Put another way, national IQ averages are exactly what one would expect if IQ were a measure of development; 'one possible interpretation of the results... is that national IQ is just another indicator of development' (p. 95). Understanding the collective brain gives us the tools we need to understand the variation we see in the Flynn effect. Just as with other measures of cultural complexity and language efficiency, these differences should track changes in population size, interconnectivity, transmission fidelity (e.g. formal education), as well as the introduction of specific styles of thinking (e.g. analytic versus holistic).

Populations differ in IQ, also a cause of much controversy, and these differences correlate with various measures of economic and social development [127]. Although some [127,129-131] have argued for a causal relationship between IQ and development, the theory and evidence we have laid out so far suggest the opposite causal direction. Sociality (the size and interconnectedness of a population) leads to increased cultural complexity. Increased cultural complexity in turn smartens cultural brains by giving them access to a wider array of information, including physical, cognitive and linguistic tools, which may be recombined in new ways, generating new innovations.

All of this is not to say that individual cognitive differences are unimportant to invention and innovation, only that these differences, like innovation, are an emergent property of the collective brain and that the focus on IQ, genius and other individual differences, as the source of innovation have missed the broader collective brain processes that explain within-group and between-group differences. Within-populations, individual differences in genes, nutrition and so on, may predict differences in cognitive ability, but these are difficult to disentangle from access to different models and access to different cultural elements. Overall, the collective brain hypothesis suggests that not only is it better to be social than have raw smarts, but smarts as they apply to success in your local environment require you to be social. The broad structures of the collective brain affect the smarts of its constituent cultural brains. So too can the actual content being transmitted within the collective.

(a) Culture affects culture: constraining and opening thought spaces

That aspects of culture ought to affect other aspects of culture is obvious and uncontroversial, at least at a population level. For example, changes in the efficiency of language affect the rate at which information can be transmitted. Inventions such as the printing press, television and the Internet and practices such as reading and formal education change the fidelity and reach of transmission. More controversial arguments have been put forth about how some institutions can influence subsequent cultural evolution, such as monogamous marriage favouring lower fertility and greater gender equality [144]. What is less obvious is the ways in which cultural elements affect other cultural elements within individual brains. Less obvious still is how we might go about understanding these interactions.

Acquiring some skills and knowledge can make other skills and knowledge more obvious, natural or easier to acquire—living in a country that drives on the left or right side of the road can affect whether it feels more natural to walk on the left or right side when passing people (leading to chaos at airports!). The importance of this can be thrown into stark relief by looking at our closest cousins. Gruber et al. [145] ran a novel honey extraction task with honey stored in logs with holes drilled in the side. Chimpanzees from communities with dipping stick technology spontaneously manufactured sticks to extract the honey. Those from communities without any dipping stick technology were unsuccessful. In a follow-up study, Gruber et al. [146] tried to make it easier, leaving an already manufactured stick in the vicinity and even leaving it already placed in the hole. Even so, those from communities without the dipping stick technology ignored or even discarded the stick notwithstanding it already being placed in the hole!

Such studies of how exposure to previous ideas affect the creation of other ideas have not been performed with humans, at least not so deliberately, but, in principle, they are possible. These chimpanzee experiments also reveal that while exposure to previous ideas can open new thought spaces, they can also constrain thinking. If your collective brain only possesses hammers, then everything looks like a hammer and all problems look like nails. But if the collective brain also has access to blades, then hammers and blades may combine to open the space of axes with handles. We need not confine ourselves to hypotheticals. Educational psychology shows how learning some skills improve the acquisition of others. Exposure to Socratic questioning improves critical thinking more generally [147]; learning the method of loci (attaching items to a physical location in memory) improves performance on memory tests [148]; and exposure to the history of Darwin's thought processes lead to a greater understanding of evolution [149]. These may seem obvious, but demonstrate how exposure to new techniques and ideas can affect the acquisition of other techniques and ideas. In other cases, the links between elements of culture are not so direct. Cross-cultural differences in analytic versus holistic thinking [150] have been argued to have implications for various other values, beliefs and behaviours from the evaluation of brands [151] to the construction of built environments [152].

Ideas have interacted, recombined and shaped each other throughout history and in doing so, they have opened up

new thought spaces and constrained others. The invention of the wheel, invented long after agriculture and dense populations, occurred only in Eurasia. Its invention allowed for the invention of wheelbarrows, pulleys and mills-all absent outside Eurasia. Similarly, the discovery of elasticstored energy allowed for the invention of bows, spring traps and string instruments—all absent in Australia, where elastic-stored energy was not invented. Compressed air allowed for blowguns, flutes and horns, and ultimately bellows, metallurgy and hydraulics.

The invention of these technologies also allows us to better understand the principles that underlie them—understanding the thermodynamics of a steam engine is a lot easier when you actually have a steam engine! [12] We use our technologies as metaphors, analogies and concepts and they allow us to understand and innovate in ways we could not without such culture.

The way in which ideas have shaped each other is a neglected aspect of cultural evolution, because it can be difficult to study. Here we offer some paths forward. Experiments can reveal the ways in which specific techniques and knowledge affect the acquisition of other techniques and knowledge, and the field of educational psychology is a useful starting point. Cross-cultural comparisons can show how the presence or salience of some beliefs, values and practices affect other beliefs, values and practices. The advent of large historical text corpora (e.g. Google N-grams; [153]) and databases of history [154] allows for systematic historical analyses of how the emergence of some ideas and technologies have allowed for the innovation of other ideas and technologies. Cultural phylogenetic analyses hold the potential to study how the evolution of one type of institution or practice influences the adoption of other institutions. Given the way in which ideas interact in the cultural brain and how the cultural brain accesses ideas in the collective brain, it should be clearer why culture and cognitive ability cannot be disentangled and why we might expect cross-cultural differences in cognitive abilities. Ultimately, further investigation of 'culture-culture coevolution' may open the doors to a science of history. In turn, as the mechanisms of the collective brain reveal, such investigation and recombination will lead to new innovations and new thought spaces.

Competing interests. We declare we have no competing interests. Funding. We received no funding for this study.

Endnotes

¹The prevalence of the belief in a Great Man or wise ancestor is itself an interesting phenomenon. This recurring theme may be grounded in our success-biases, seeking out successful and prestigious models from whom to learn, even if those models exist only in the past. ²Consistent with other innovations, these key experimental results

emerged close in time ([35,36] were published online on the same day)-another case of simultaneous invention!

³The analytical relationship in Henrich [69] specifies a logarithmic relationship, so we use the log of number of speakers. A linear fit would imply a problem with the model. All data and code is available on the Dryad repository: doi:10.5061/dryad.k82pd.

⁴One potential alternative explanation for this relationship is that optimization is somehow driven by number of adult secondlanguage speakers or some other feature of contact with other languages. However, unlike learnability [114], it is not obvious how adult second-language speakers could shorten words with less information. To the best of our knowledge, the number of second language speakers is only available for four of the 11 languages analysed by Piantadosi et al. [116], so we are unable to eliminate this as a possible explanation.

References

- 1. Laland KN, Odling-Smee J, Myles S. 2010 How culture shaped the human genome: bringing genetics and the human sciences together. Nat. Rev. *Genet.* **11**, 137 – 148. (doi:10.1038/nrg2734)
- 2. Wilbert J. 1993 Mystic endowment: religious ethnography of the Warao Indians. Cambridge, MA: Center for the Study of World Religions.
- Mokyr J. 1990 The lever of riches: technological creativity and economic progress. Oxford, UK: Oxford University Press.
- Mudrooroo. 1994 Aboriginal mythology: An AZ spanning the history of the Australian aboriginal people from the earliest legends to the present day. London, UK: Thorsons.
- Parpola A. 2015 The roots of Hinduism: the early Aryans and the Indus civilization. Oxford, NY: Oxford University Press.
- 6. West ML. 1999 Theogony and works and days. Oxford, UK: Oxford University Press.
- 7. Layton R. 1992 Australian rock art: a new synthesis. Cambridge, UK: Cambridge University Press.
- Morris DR. 1998 The washing of the spears: a history of the rise of the Zulu nation under Shaka and its fall in the Zulu War of 1879. Boston, MA: Da Capo Press.

- McNamara RA, Norenzayan A, Henrich J. 2016 Supernatural punishment, in-group biases, and material insecurity: experiments and ethnography from Yasawa, Fiji. Religion, Brain Behav. 6, 34-55. (doi:10.1080/2153599X.2014.921235)
- 10. Henrich J, Heine SJ, Norenzayan A. 2010 The weirdest people in the world? Behav. Brain Sci. 33, 61-83. (doi:10.1017/S0140525X0999152X)
- 11. Pinker S. 1997 How the mind works. New York, NY: W. W. Norton & Company.
- 12. Henrich J. 2016 The secret of our success: how culture is driving human evolution, domesticating our species, and making us smarter. Princeton, NJ: Princeton University Press.
- 13. Bailey DH, Geary DC. 2009 Hominid brain evolution. Hum. Nat. 20, 67-79. (doi:10.1007/s12110-008-
- 14. Striedter GF. 2005 Principles of brain evolution. Sunderland, MA: Sinauer Associates.
- 15. Roth G, Dicke U. 2005 Evolution of the brain and intelligence. Trends Cogn. Sci. 9, 250-257. (doi:10. 1016/j.tics.2005.03.005)
- 16. Shultz S, Dunbar R. 2010 Encephalization is not a universal macroevolutionary phenomenon in mammals but is associated with sociality. Proc. Natl

- Acad. Sci. USA 107, 21 582-21 586. (doi:10.1073/ pnas.1005246107)
- 17. Deaner RO, Isler K, Burkart J, van Schaik C. 2007 Overall brain size, and not encephalization quotient, best predicts cognitive ability across non-human primates. Brain Behav. Evol. 70, 115 – 124. (doi:10. 1159/000102973)
- 18. Reader SM, Laland KN. 2002 Social intelligence, innovation, and enhanced brain size in primates. Proc. Natl Acad. Sci. USA 99, 4436-4441. (doi:10. 1073/pnas.062041299)
- Reader SM, Hager Y, Laland KN. 2011 The evolution of primate general and cultural intelligence. Phil. *Trans. R. Soc. B* **366**, 1017 – 1027. (doi:10.1098/rstb.
- 20. MacLean EL et al. 2014 The evolution of self-control. Proc. Natl Acad. Sci. USA 111, E2140 – E2148. (doi:10.1073/pnas.1323533111)
- 21. Kotrschal A, Rogell B, Bundsen A, Svensson B, Zajitschek S, Brännström I, Immler S, Maklakov AA, Kolm N. 2013 Artificial selection on relative brain size in the guppy reveals costs and benefits of evolving a larger brain. Curr. Biol. 23, 168-171. (doi:10.1016/j.cub.2012. 11.058)

- Mink JW, Blumenschine RJ, Adams DB. 1981 Ratio of central nervous system to body metabolism in vertebrates: its constancy and functional basis.
 Am. J. Physiol. 241, R203 R212.
- Tsuboi M, Husby A, Kotrschal A, Hayward A, Buechel SD, Zidar J, Løvlie H, Kolm N. 2015 Comparative support for the expensive tissue hypothesis: big brains are correlated with smaller gut and greater parental investment in Lake Tanganyika cichlids. Evolution 69, 190 – 200. (doi:10.1111/evo.12556)
- 24. Navarrete A, van Schaik CP, Isler K. 2011 Energetics and the evolution of human brain size. *Nature* **480**, 91–93. (doi:10.1038/nature10629)
- Chudek M, Muthukrishna M, Henrich J. 2015
 Cultural evolution. In *The handbook of evolutionary psychology* (ed. DM Buss), 2nd edn. Hoboken, NJ: John Wiley and Sons.
- Dean LG, Vale GL, Laland KN, Flynn E, Kendal RL.
 2014 Human cumulative culture: a comparative perspective. *Biol. Rev.* 89, 284–301. (doi:10.1111/brv.12053)
- Dunbar RI. 2009 The social brain hypothesis and its implications for social evolution. *Ann. Hum. Biol.* 36, 562–572. (doi:10.1080/03014460902960289)
- 28. Sol D, Bacher S, Reader SM, Lefebvre L. 2008 Brain size predicts the success of mammal species introduced into novel environments. *Am. Nat.* **172**, S63 S71. (doi:10.1086/588304)
- 29. Dunbar RI, Shultz S. 2007 Evolution in the social brain. *Science* **317**, 1344–1347. (doi:10.1126/science.1145463)
- Lefebvre L. 2013 Brains, innovations, tools and cultural transmission in birds, non-human primates, and fossil hominins. Front. Hum. Neurosci. 7, 245. (doi:10.3389/fnhum.2013.00245)
- Charvet CJ, Finlay BL. 2012 Embracing covariation in brain evolution: large brains, extended development, and flexible primate social systems. *Prog. Brain Res.* 195, 71. (doi:10.1016/B978-0-444-53860-4.00004-0)
- 32. Joffe TH. 1997 Social pressures have selected for an extended juvenile period in primates. *J. Hum. Evol.* **32**, 593 605. (doi:10.1006/jhev.1997.0140)
- Kline MA, Boyd R. 2010 Population size predicts technological complexity in Oceania.
 Proc. R. Soc. B 277, 2559 – 2564. (doi:10.1098/ rspb.2010.0452)
- 34. Lind J, Lindenfors P. 2010 The number of cultural traits is correlated with female group size but not with male group size in chimpanzee communities. *PLoS ONE* **5**, e9241. (doi:10.1371/journal.pone. 0009241)
- Muthukrishna M, Shulman BW, Vasilescu V, Henrich J. 2013 Sociality influences cultural complexity. *Proc. R. Soc. B* 281, 20132511. (doi:10.1098/rspb. 2013.2511)
- 36. Derex M, Beugin M-P, Godelle B, Raymond M. 2013 Experimental evidence for the influence of group size on cultural complexity. *Nature* **503**, 389–391. (doi:10.1038/nature12774)
- 37. Kempe M, Mesoudi A. 2014 An experimental demonstration of the effect of group size on cultural

- accumulation. *Evol. Hum. Behav.* **35**, 285 290. (doi:10.1016/j.evolhumbehav.2014.02.009)
- 38. Henrich J. 2004 Cultural group selection, coevolutionary processes and large-scale cooperation. *J. Econ. Behav. Organ.* **53**, 3–35. (doi:10.1016/S0167-2681(03)00094-5)
- 39. Powell A, Shennan S, Thomas MG. 2009 Late Pleistocene demography and the appearance of modern human behavior. *Science* **324**, 1298 1301. (doi:10.1126/science.1170165)
- 40. Enquist M, Strimling P, Eriksson K, Laland K, Sjostrand J. 2010 One cultural parent makes no culture. *Anim. Behav.* **79**, 1353 1362. (doi:10. 1016/j.anbehav.2010.03.009)
- 41. Lewis HM, Laland KN. 2012 Transmission fidelity is the key to the build-up of cumulative culture. *Phil. Trans. R. Soc. B* **367**, 2171–2180. (doi:10.1098/rstb. 2012.0119)
- 42. Herrmann E, Call J, Hernández-Lloreda MV, Hare B, Tomasello M. 2007 Humans have evolved specialized skills of social cognition: the cultural intelligence hypothesis. *Science* **317**, 1360 1366. (doi:10.1126/science.1146282)
- 43. Whiten A, McGuigan N, Marshall-Pescini S, Hopper LM. 2009 Emulation, imitation, over-imitation and the scope of culture for child and chimpanzee. *Phil. Trans. R. Soc. B* **364**, 2417—2428. (doi:10.1098/rstb. 2009.0069)
- Nielsen M, Subiaul F, Galef B, Zentall T, Whiten A. 2012 Social learning in humans and nonhuman animals: theoretical and empirical dissections.
 J. Comp. Psychol. 126, 109. (doi:10.1037/a0027758)
- Bell AV, Richerson PJ, McElreath R. 2009 Culture rather than genes provides greater scope for the evolution of large-scale human prosociality. *Proc. Natl Acad. Sci. USA* **106**, 17 671–17 674. (doi:10. 1073/pnas.0903232106)
- Chudek M, Henrich J. 2011 Culture—gene coevolution, norm-psychology and the emergence of human prosociality. *Trends Cogn. Sci.* 15, 218–226. (doi:10.1016/j.tics.2011.03.003)
- Morgan TJH et al. 2015 Experimental evidence for the co-evolution of hominin tool-making teaching and language. Nat. Commun. 6, 6029. (doi:10.1038/ ncomms7029)
- Kline MA. 2014 How to learn about teaching: an evolutionary framework for the study of teaching behavior in humans and other animals. *Behav. Brain Sci.* 38, e31. (doi:10.1017/S0140 525X14000090)
- Hrdy SB. 2009 Mothers and others: the evolutionary origins of mutual understanding. Cambridge, MA: Harvard University Press.
- Chapais B. 2009 Primeval kinship: how pair-bonding gave birth to human society. Cambridge, MA: Harvard University Press.
- 51. Hill K, Hurtado AM. 2009 Cooperative breeding in South American hunter—gatherers. *Proc. R. Soc. B* **276**, 3863—3870. (doi:10.1098/rspb. 2009.1061)
- 52. Muthukrishna M, Morgan TJH, Henrich J. 2016 The when and who of social learning and conformist transmission. *Evol. Hum. Behav*.

- **37**, 10 20. (doi:10.1016/j.evolhumbehav.2015. 05.004)
- 53. Chudek M, Heller S, Birch SA, Henrich J. 2012 Prestige-biased cultural learning: bystander's differential attention to potential models influences children's learning. *Evol. Hum. Behav.* **33**, 46–56. (doi:10.1016/j.evolhumbehav.2011.05.005)
- Henrich J. 2009 The evolution of costly displays, cooperation and religion: credibility enhancing displays and their implications for cultural evolution. *Evol. Hum. Behav.* 30, 244–260. (doi:10.1016/j. evolhumbehav.2009.03.005)
- Hilmert CJ, Kulik JA, Christenfeld NJ. 2006 Positive and negative opinion modeling: the influence of another's similarity and dissimilarity. *J. Pers. Soc. Psychol.* 90, 440–452. (doi:10.1037/0022-3514.90. 3.440)
- Barrett HC, Broesch J. 2012 Prepared social learning about dangerous animals in children. *Evol. Hum. Behav.* 33, 499 – 508. (doi:10.1016/j.evolhumbehav. 2012.01.003)
- Wertz AE, Wynn K. 2014 Selective social learning of plant edibility in 6- and 18-month-old infants. *Psychol.* Sci. 25, 874–882. (doi:10.1177/0956797613516145)
- 58. Fessler DM. 2006 A burning desire: steps toward an evolutionary psychology of fire learning. *J. Cogn. Cult.* **6**, 429 451. (doi:10.1163/156853706778554986)
- Mesoudi A, Whiten A, Dunbar R. 2006 A bias for social information in human cultural transmission. Br. J. Psychol. 97, 405 – 423. (doi:10.1348/ 000712605X85871)
- 60. McElreath R, Boyd R, Richerson PJ. 2003 Shared norms and the evolution of ethnic markers. *Curr. Anthropol.* **44**, 122–130. (doi:10.1086/345689)
- 61. Efferson C, Lalive R, Fehr E. 2008 The coevolution of cultural groups and ingroup favoritism. *Science* **321**, 1844 1849. (doi:10.1126/science.1155805)
- Hill KR et al. 2011 Co-residence patterns in huntergatherer societies show unique human social structure. Science 331, 1286–1289. (doi:10.1126/ science.1199071)
- 63. Johnson AW, Earle TK. 2000 *The evolution of human societies: from foraging group to agrarian state*. Stanford, CA: Stanford University Press.
- 64. Flannery K. 2012 The creation of inequality: how our prehistoric ancestors set the stage for monarchy, slavery, and empire. Cambridge, MA: Harvard University Press.
- 65. Hruschka D *et al.* 2014 Impartial institutions, pathogen stress and the expanding social network. *Hum. Nat.* **25**, 567–579. (doi:10.1007/s12110-014-9217-0)
- Gelfand MJ, Nishii LH, Raver JL. 2006 On the nature and importance of cultural tightness-looseness.
 J. Appl. Psychol. 91, 1225. (doi:10.1037/0021-9010. 91.6.1225)
- 67. Uz I. 2015 The index of cultural tightness and looseness among 68 countries. *J. Cross-Cult. Psychol.* **46**, 319–335. (doi:10.1177/0022022114563611)
- 68. Carlyle T. 1841 *On heroes, hero-worship, and the heroic in history*. London, UK: James Fraser.

- 69. Henrich J. 2004 Demography and cultural evolution: how adaptive cultural processes can produce maladaptive losses: the Tasmanian case. *Am. Antiq.* **69**, 197–214. (doi:10.2307/4128416)
- 70. Roberts RM. 1989 *Serendipity: accidental discoveries in science*. Hoboken, NJ: John Wiley & Sons.
- 71. Slack C. 2002 Noble obsession: Charles Goodyear,
 Thomas Hancock, and the race to unlock the greatest
 industrial secret of the nineteenth century. New York,
 NY: Hyperion.
- Enquist M, Ghirlanda S, Eriksson K. 2011 Modelling the evolution and diversity of cumulative culture. *Phil. Trans. R. Soc. B* 366, 412–423. (doi:10.1098/ rstb.2010.0132)
- 73. Merton RK. 1963 Resistance to the systematic study of multiple discoveries in science. *Eur. J. Soc.* **4**, 237–282. (doi:10.1017/S0003975600000801)
- 74. Raby P. 2001 *Alfred Russel Wallace: a life*. Princeton, NJ: Princeton University Press.
- Friedel R, Israel PB. 2010 Edison's electric light: the art of invention. Baltimore, MD: Johns Hopkins University Press.
- 76. Diamond J. 1999 Invention is the mother of necessity. *The New York Times Mag.*, 142–144.
- 77. Basalla G. 1988 *The evolution of technology*. Cambridge, UK: Cambridge University Press.
- 78. Eckermann E. 2001 *World history of the automobile*. Warrenfale, PA: Society of Automotive Engineers.
- 79. Hounshell DA. 1975 Elisha Gray and the telephone: on the disadvantages of being an expert. *Technol. Cult.* **16**, 133–161. (doi:10.2307/3103488)
- Hallion R. 2003 Taking flight: inventing the aerial age, from antiquity through the First World War.
 Oxford, UK: Oxford University Press.
- Lyman RL, O'Brien MJ. 2000 Measuring and explaining change in artifact variation with cladediversity diagrams. *J. Anthropol. Archaeol.* 19, 39–74. (doi:10.1006/jaar.1999.0339)
- Lake MW, Venti J. 2009 Quantitative analysis of macroevolutionary patterning in technological evolution. In *Pattern and process in cultural* evolution (ed. S Shennan), p. 147. Los Angeles, CA: University of California Press.
- Maddux WW, Adam H, Galinsky AD. 2010 When in Rome. Learn why the Romans do what they do: how multicultural learning experiences facilitate creativity. *Pers. Soc. Psychol. Bull.* 731–741. (doi:10.1177/0146167210367786)
- 84. Isaacson W. 2007 *Einstein: his life and universe*. New York, NY: Simon and Schuster.
- 85. Diamond JM. 1997 *Guns, germs and steel*. New York, NY: W. W. Norton.
- 86. Comin D, Hobijn B. 2010 An exploration of technology diffusion. *Am. Econ. Rev.* **100**, 2031 2059. (doi:10.1257/aer.100.5.2031)
- Hughes-Hallett A, Mayer EK, Marcus HJ, Cundy TP, Pratt PJ, Parston G, Vale JA, Darzi AW. 2014 Quantifying innovation in surgery. *Ann. Surg.* 260, 205–211. (doi:10.1097/SLA. 0000000000000662)
- 88. Kobayashi Y, Aoki K. 2012 Innovativeness, population size and cumulative cultural evolution.

- *Theor. Popul. Biol.* **82**, 38–47. (doi:10.1016/j.tpb. 2012.04.001)
- 89. Carlino GA, Chatterjee S, Hunt RM. 2007 Urban density and the rate of invention. *J. Urban Econ.* **61**, 389–419. (doi:10.1016/j.jue.2006.08.003)
- Bettencourt LM, Lobo J, Helbing D, Kühnert C, West GB. 2007 Growth, innovation, scaling, and the pace of life in cities. *Proc. Natl Acad. Sci. USA* 104, 7301 – 7306. (doi:10.1073/pnas.0610172104)
- 91. Fogarty L, Strimling P, Laland KN. 2011 The evolution of teaching. *Evolution* **65**, 2760–2770. (doi:10.1111/j.1558-5646.2011.01370.x)
- Flynn E. 2008 Investigating children as cultural magnets: do young children transmit redundant information along diffusion chains? *Phil. Trans. R. Soc. B* 363, 3541–3551. (doi:10.1098/rstb. 2008.0136)
- Caldwell CA, Smith K. 2012 Cultural evolution and perpetuation of arbitrary communicative conventions in experimental microsocieties. *PLoS ONE* 7, e43807. (doi:10.1371/journal.pone. 0043807)
- 94. Gelfand MJ *et al.* 2011 Differences between tight and loose cultures: a 33-nation study. *Science* **332**, 1100 1104. (doi:10.1126/science.1197754)
- Acemoglu D, Akcigit U, Celik MA. 2014 Young, restless and creative: openness to disruption and creative innovations. *Natl Bureau Econ. Res.*, Working Paper no. 19894. (doi:10.3386/w19894)
- Talhelm T, Zhang X, Oishi S, Shimin C, Duan D, Lan X, Kitayama S. 2014 Large-scale psychological differences within China explained by rice versus wheat agriculture. *Science* 344, 603–608. (doi:10. 1126/science.1246850)
- 97. Moser P. 2013 Patents and innovation: evidence from economic history. *J. Econ. Perspect.* **27**, 23 44. (doi:10.1257/jep.27.1.23)
- 98. Williams HL. 2010 Intellectual property rights and innovation: evidence from the human genome. *J. Polit. Econ.* **121**, 1–27. (doi:10.1086/669706)
- Qian Y. 2007 Do national patent laws stimulate domestic innovation in a global patenting environment? A crosscountry analysis of pharmaceutical patent protection, 1978–2002. *Rev. Econ. Stat.* 89, 436–453. (doi:10. 1162/rest.89.3.436)
- 100. Greif A, lyigun M. 2012 Social institutions, violence and innovations: did the old poor law matter? Paper presented at the American Economic Association Annual Meeting 2013, 4–6 January, San Diego, CA.
- 101. Armour J, Cumming D. 2008 Bankruptcy law and entrepreneurship. *Am. Law Econ. Rev.* **10**, 303 350. (doi:10.1093/aler/ahn008)
- 102. Hombert J, Schoar A, Sraer D, Thesmar D. 2014 Can unemployment insurance spur entrepreneurial activity? *Natl Bureau Econ. Res.*, Working Paper no. 20717. (doi:10.3386/w20717)
- 103. Olds G. 2014 Food stamp entrepreneurs. Economics working paper, Harvard Business School.
- 104. Olds G. 2014 Immigrant entrepreneurs and the social safety net. Economics working paper, Harvard Business School.

- 105. Fairlie RW, Kapur K, Gates S. 2011 Is employer-based health insurance a barrier to entrepreneurship? *J. Health Econ.* 30, 146–162. (doi:10.1016/j.jhealeco.2010.09.003)
- Djankov S, Ganser T, McLiesh C, Ramalho R, Shleifer A. 2010 The effect of corporate taxes on investment and entrepreneurship. *Am. Econ. J. Macroecon.* 2, 31–64. (doi:10.1257/mac.2.3.31)
- 107. Mukherjee A, Singh M, Zaldokas A. 2015 Do corporate taxes hinder innovation? Paris December 2015 Finance Meeting EUROFIDAI - AFFI. See http:// dx.doi.org/10.2139/ssrn.2365980.
- 108. Lazer D, Friedman A. 2007 The network structure of exploration and exploitation. *Admin. Sci. Q.* **52**, 667–694. (doi:10.2189/asqu.52.4.667)
- 109. Kollman K, Miller JH, Page SE. 2000 Decentralization and the search for policy solutions. *J. Law Econ. Organ.* **16**, 102–128. (doi:10.1093/jleo/16.1.102)
- 110. Derex M, Boyd R. 2015 The foundations of the human cultural niche. *Nat. Commun.* **6**, 8398. (doi:10.1038/ncomms9398)
- 111. Mason WA, Jones A, Goldstone RL. 2008 Propagation of innovations in networked groups. J. Exp. Psychol. Gen. 137, 422. (doi:10.1037/a0012798)
- 112. Deutscher G. 2011 *Through the language glass: why the world looks different in other languages.*New York, NY: Random House.
- 113. Bromham L, Hua X, Fitzpatrick TG, Greenhill SJ. 2015 Rate of language evolution is affected by population size. *Proc. Natl Acad. Sci. USA* **112**, 2097 2102. (doi:10.1073/pnas.1419704112)
- 114. Lupyan G, Dale R. 2010 Language structure is partly determined by social structure. *PLoS ONE* **5**, e8559. (doi:10.1371/journal.pone.0008559)
- 115. Kirby S, Cornish H, Smith K. 2008 Cumulative cultural evolution in the laboratory: an experimental approach to the origins of structure in human language. *Proc. Natl Acad. Sci. USA* **105**, 10 681–10 686. (doi:10.1073/pnas.0707835105)
- 116. Piantadosi ST, Tily H, Gibson E. 2011 Word lengths are optimized for efficient communication. *Proc. Natl Acad. Sci. USA* **108**, 3526 – 3529. (doi:10.1073/ pnas.1012551108)
- 117. Shannon CE. 2001 A mathematical theory of communication. *ACM Sigmobile Mobile Comput. Commun. Rev.* **5**, 3–55. (doi:10.1145/584091. 584093)
- 118. Lewis MP, Simons GF, Fennig CD. 2015 *Ethnologue: languages of the world*. Dallas, TX: SIL International.
- 119. Bouckaert R, Lemey P, Dunn M, Greenhill SJ, Alekseyenko AV, Drummond AJ, Gray RD, Suchard MA, Atkinson QD. 2012 Mapping the origins and expansion of the Indo-European language family. *Science* **337**, 957 960. (doi:10.1126/science. 1219669)
- 120. Paradis E, Claude J, Strimmer K. 2004 APE: analyses of phylogenetics and evolution in R language. *Bioinformatics* **20**, 289 – 290. (doi:10.1093/bioinformatics/btg412)
- 121. Mesoudi A. 2011 Variable cultural acquisition costs constrain cumulative cultural evolution. *PLoS ONE* **6**, e18239. (doi:10.1371/journal.pone.0018239)

- 122. Kline MA, Boyd R, Henrich J. 2013 Teaching and the life history of cultural transmission in Fijian villages. *Hum. Nat.* **24**, 351 374. (doi:10.1007/s12110-013-9180-1)
- 123. Meyer T, Schuler F. 2012 Outsourcing: division of labour gives competitive edge. In *Outsourcing Journal: Europa* (ed. A Stobbe), pp. 4–9. Magdeburg, Germany: Deutschen Outsourcing Verbandes.
- 124. Munch JR, Skaksen JR. 2009 Specialization, outsourcing and wages. *Rev. World Econ.* **145**, 57–73. (doi:10.1007/s10290-009-0009-2)
- 125. Mathews T, Hamilton BE, orpNational Center for Health Statistics. 2009 Delayed childbearing: more women are having their first child later in life. NCHS data brief, no 21. Hyattsville, MD: National Center for Health Statistics.
- 126. Patten E, Fry R. 2015 How millennials today compare with their grandparents 50 years ago. In Fact tank (ed. S Goo). Washington, DC: Pew Research Centre.
- 127. Lynn R, Vanhanen T. 2006 *IQ and global inequality*. Augusta, GA: Washington Summit Publishers.
- 128. Jauk E, Benedek M, Dunst B, Neubauer AC. 2013 The relationship between intelligence and creativity: new support for the threshold hypothesis by means of empirical breakpoint detection. *Intelligence* 41, 212–221. (doi:10.1016/j.intell. 2013.03.003)
- 129. Rindermann H. 2012 Intellectual classes, technological progress and economic development: the rise of cognitive capitalism. *Pers. Ind. Differ.* **53**, 108–113. (doi:10.1016/j.paid.2011.07.001)
- 130. Rindermann H, Thompson J. 2011 Cognitive capitalism: the effect of cognitive ability on wealth, as mediated through scientific achievement and economic freedom. *Psychol. Sci.* **22**, 754–763. (doi:10.1177/0956797611407207)
- 131. Burhan NAS, Mohamad MR, Kurniawan Y, Sidek AH. 2014 The impact of low, average, and high IQ on economic growth and technological progress: do all individuals contribute equally? *Intelligence* 46, 1—8. (doi:10.1016/j.intell.2014.04.006)
- Silvia PJ, Nusbaum EC, Berg C, Martin C, O'Connor A. 2009 Openness to experience, plasticity, and creativity: exploring lower-order, high-order, and

- interactive effects. *J. Res. Pers.* **43**, 1087 1090. (doi:10.1016/j.jrp.2009.04.015)
- Nisbett RE, Aronson J, Blair C, Dickens W, Flynn J, Halpern DF, Turkheimer E. 2012 Intelligence: new findings and theoretical developments. *Am. Psychol.* 130. (doi:10.1037/a0026699)
- 134. Schmidt FL, Hunter J. 2004 General mental ability in the world of work: occupational attainment and job performance. *J. Pers. Soc. Psychol.* **86**, 162. (doi:10.1037/0022-3514.86.1.162)
- 135. Nisbett RE, Aronson J, Blair C, Dickens W, Flynn J, Halpern DF, Turkheimer E. 2012 Group differences in IQ are best understood as environmental in origin. *Am. Psychol.* **67**, 503–504. (doi:10.1037/a0029772)
- 136. Lehman DR, Chiu C-Y, Schaller M. 2004 Psychology and culture. *Annu. Rev. Psychol.* **55**, 689 – 714. (doi:10.1146/annurev.psych.55.090902. 141927)
- 137. Postlethwaite BE. 2011 Fluid ability, crystallized ability, and performance across multiple domains: a meta-analysis. lowa City, IA: University of Iowa.
- Brinch CN, Galloway TA. 2012 Schooling in adolescence raises IQ scores. *Proc. Natl Acad. Sci. USA* **109**, 425 – 430. (doi:10.1073/pnas.1106077109)
- 139. Davis HE. 2014 Variable education exposure and cognitive task performance among the Tsimane Forager-Horticulturalists. PhD dissertation, University of New Mexico.
- 140. Aghion P, Boustan L, Hoxby C, Vandenbussche J. 2009 The causal impact of education on economic growth: evidence from US. *Brookings Papers on Economic Activity (BPEA) Spring 2009* (eds D Romers, J Wolfers).
- Trahan LH, Stuebing KK, Fletcher JM, Hiscock M.
 2014 The Flynn effect: a meta-analysis. *Psychol. Bull.* 140, 1332–1360. (doi:10.1037/a0037173)
- 142. Pietschnig J, Voracek M. 2015 One century of global IQ gains: a formal meta-analysis of the Flynn effect (1909 2013). *Perspect. Psychol. Sci.* **10**, 282 306. (doi:10.1177/1745691615577701)
- Wicherts JM, Borsboom D, Dolan CV. 2010 Why national IQs do not support evolutionary theories of intelligence. *Pers. Ind. Differ.* 48, 91–96. (doi:10. 1016/j.paid.2009.05.028)

- 144. Henrich J, Boyd R, Richerson PJ. 2012 The puzzle of monogamous marriage. *Phil. Trans. R. Soc. B* **367**, 657 669. (doi:10.1098/rstb.2011.0290)
- 145. Gruber T, Muller MN, Strimling P, Wrangham R, Zuberbühler K. 2009 Wild chimpanzees rely on cultural knowledge to solve an experimental honey acquisition task. *Curr. Biol.* 19, 1806 – 1810. (doi:10. 1016/j.cub.2009.08.060)
- Gruber T, Muller MN, Reynolds V, Wrangham R, Zuberbühler K. 2011 Community-specific evaluation of tool affordances in wild chimpanzees. *Sci. Rep.* 1, 128. (doi:10.1038/srep00128)
- 147. Chang Y, Li B-D, Chen H-C, Chiu F-C. 2014 Investigating the synergy of critical thinking and creative thinking in the course of integrated activity in Taiwan. *Educ. Psychol.* **35**, 341–360. (doi:10. 1080/01443410.2014.920079)
- 148. Nyberg L, Sandblom J, Jones S, Neely AS, Petersson KM, Ingvar M, Bäckman L. 2003 Neural correlates of training-related memory improvement in adulthood and aging. *Proc. Natl Acad. Sci. USA* **100**, 13 728 – 13 733. (doi:10.1073/pnas. 1735487100)
- 149. Jensen MS, Finley FN. 1995 Teaching evolution using historical arguments in a conceptual change strategy. *Sci. Educ.* **79**, 147–166. (doi:10.1002/sce. 3730790203)
- 150. Nisbett RE, Peng K, Choi I, Norenzayan A. 2001 Culture and systems of thought: holistic versus analytic cognition. *Psychol. Rev.* **108**, 291. (doi:10. 1037/0033-295X.108.2.291)
- 151. Monga AB, John DR. 2007 Cultural differences in brand extension evaluation: the influence of analytic versus holistic thinking. *J. Consum. Res.* **33**, 529–536. (doi:10.1086/510227)
- 152. Miyamoto Y, Nisbett RE, Masuda T. 2006 Culture and the physical environment: holistic versus analytic perceptual affordances. *Psychol. Sci.* 17, 113–119. (doi:10.1111/j.1467-9280.2006. 01673.x)
- 153. Michel J-B *et al.* 2011 Quantitative analysis of culture using millions of digitized books. *Science* **331**, 176–182. (doi:10.1126/science.1199644)
- 154. Database of Religious History. 2015 Database of religious history. See http://religiondatabase.org.